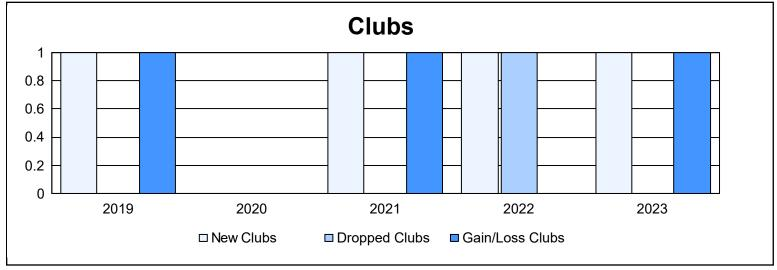
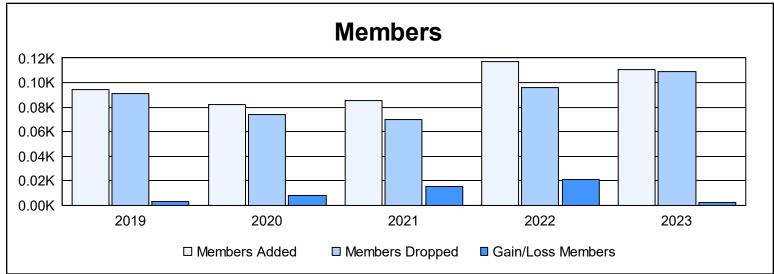
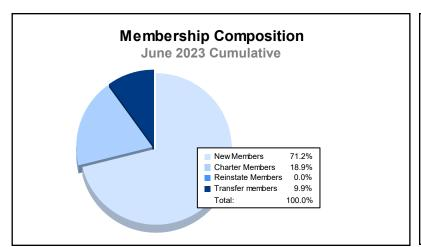
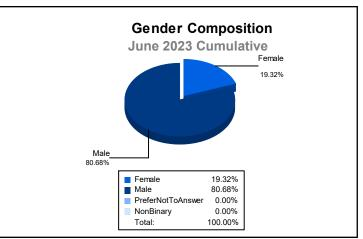
District 111SN As of June 2023 Cumulative

Year	New Clubs	Dropped Clubs	Gain/ Loss Clubs	New Members	Charter Members	Reinstate Members	Transfer Members	Total Member Added	Total Members Dropped	Gain/ Loss Members
2018-2019	1	0	1	71	22	1	0	94	91	3
2019-2020	0	0	0	71	0	0	11	82	74	8
2020-2021	1	0	1	58	22	1	4	85	70	15
2021-2022	1	1	0	67	34	3	13	117	96	21
2022-2023	1	0	1	79	21	0	11	111	109	2
Average	1	0	1	69	20	1	8	98	88	10









MBR0065 Page 2 of 2 10/6/2023 2:51:56PM